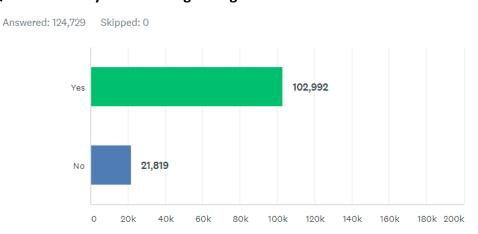




Results of the APCC Dog Theft Survey

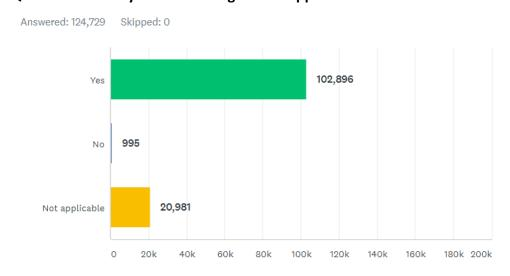
The survey was live between 19th February - 12th March 2021. A total of 124,729 completed survey responses were received across England and Wales with responses from every police force area.

Question 1: Do you own a dog or dogs?



Answer choices	Response Percentage (%)	Response numbers
Yes	82.57%	102,992
No	17.49%	21,819

Question 2: Have you had the dog microchipped?



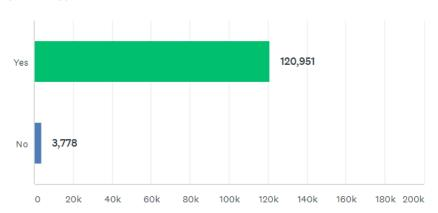
Answer choices	Response Percentage (%)	Response numbers
Yes	82.50%	102,896
No	0.80%	995
Not applicable	16.82%	20,981





Question 3: Do you think dog theft is a serious problem?

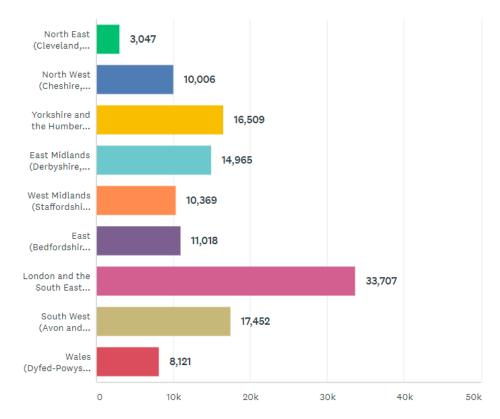
Answered: 124,729 Skipped: 0



Answer choices	Response Percentage (%)	Response numbers
Yes	96.97%	120,951
No	3.03%	3,778

Question 4: Where do you live in England and Wales?

Answered: 124,729 Skipped: 0



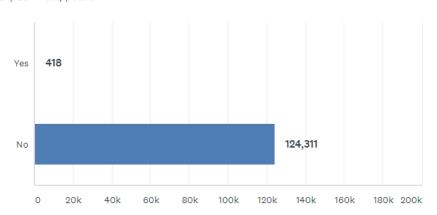




Answer choices	Response Percentage (%)	Response numbers
North East (Cleveland,	2.44%	3,047
Durham, Northumbria)		
North West (Cheshire,		
Cumbria, Greater Manchester,	8.02%	10,006
Lancashire, Merseyside)		
Yorkshire and the Humber		
(Humberside, North Yorks,	13.24%	16,509
South Yorks, West Yorks)		
East Midlands (Derbyshire,		
Leicestershire, Lincolnshire,	12.00%	14,965
Northamptonshire,		
Nottinghamshire)		
West Midlands (Staffordshire,		
Warwickshire, West Mercia,	8.31%	10,369
West Midlands)		
East (Bedfordshire,		
Cambridgeshire, Essex,	8.83%	11,018
Hertfordshire, Norfolk, Suffolk)		
London and the South East		
(City of London, Hampshire,	27.02%	33,707
Kent, Metropolitan Police,		
Surrey, Sussex, Thames Valley)		
South West (Avon and		
Somerset, Devon and	13.99%	17,452
Cornwall, Dorset,		
Gloucestershire, Wiltshire)		
Wales (Dyfed-Powys, Gwent,	6.51%	8,121
North Wales, South Wales)		

Question 5: Have you had a dog stolen over the last year?





Answer choices	Response Percentage (%)	Response numbers
Yes	0.34%	418
No	99.66%	124,311

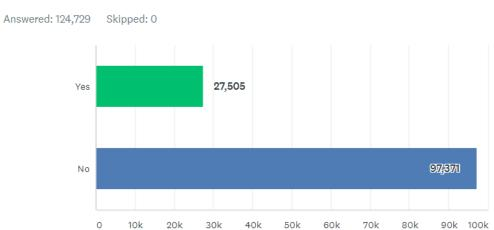




20k

30k

Question 6: Do you personally know someone who has had a dog stolen over the last year?



40k

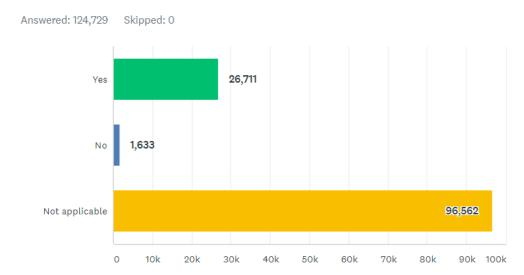
Answer choices	Response Percentage (%)	Response numbers
Yes	22.05%	27,505
No	78.07%	97,371

50k

60k

90k 100k

Question 7: Did you, or the person you know, report this theft to the police?

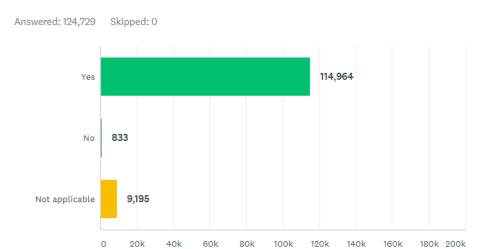


Answer choices	Response Percentage (%)	Response numbers
Yes	21.42%	26,771
No	1.31%	1,633
Not applicable	77.42%	96,562



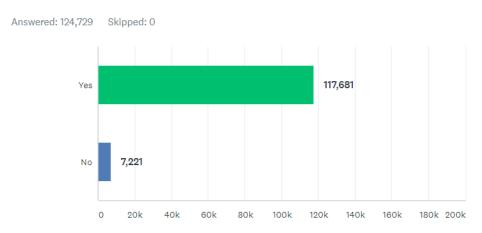


Question 8: If your dog was stolen in future, would you report it to the police?



Answer choices	Response Percentage (%)	Response numbers
Yes	92.17%	114,964
No	0.67%	833
Not applicable	7.37%	9,195

Question 9: Have you seen reports of dog theft, or any suspicious activity in relation to dog thefts, on social media?



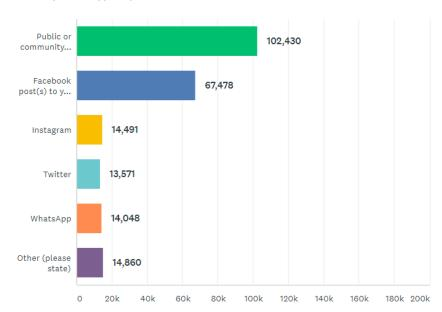
Answer choices	Response Percentage (%)	Response numbers
Yes	94.35%	117,681
No	5.79%	7,221





Question 10: If you answered yes to Q9, where have you seen this posted?

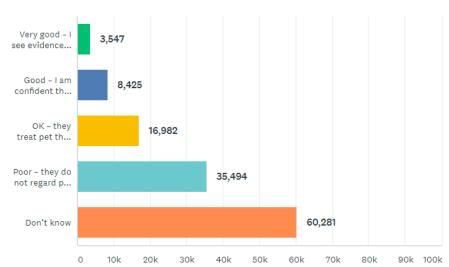




Answer choices	Response Percentage (%)	Response numbers
Public or community Facebook group	86.24%	102,430
Facebook post(s) to you from a friend	56.81%	67,478
Instagram	12.20%	14,491
Twitter	11.43%	13,571
WhatsApp	11.83%	14,048
Other (please state)	12.51%	14,860

Question 11: In your view, how effective is your local police force at responding to concerns around pet theft?









Answer choices	Response Percentage (%)	Response numbers
Very good – I see evidence of proactive	2.84%	3,547
policing and tips on how to keep pets safe		
Good – I am confident that the police will	6.75%	8,425
respond to a report when contacted		
OK – they treat pet theft adequately given	13.62%	16,982
the other priorities they must have		
Poor – they do not regard pet theft as a	28.46%	35,494
high enough priority		
Don't know	48.33%	60,281

Question 12: Over the past year, have you become more fearful of taking your dog out for a walk in the daytime?



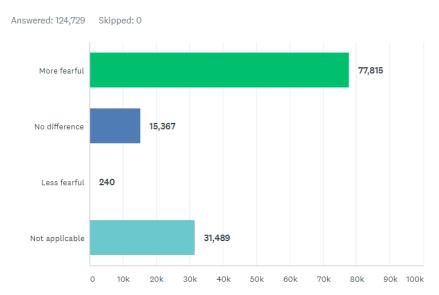


Answer choices	Response Percentage (%)	Response numbers
More fearful	65.78%	82,051
No difference	17.96%	22,403
Less fearful	0.13%	161
Not applicable	16.33%	20,363



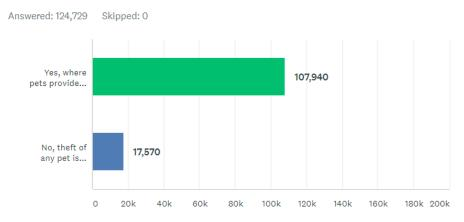


Question 13: Over the past year, have you become more fearful of taking your dog out for a walk at night?



Answer choices	Response Percentage (%)	Response numbers
More fearful	62.39%	77,815
No difference	12.32%	15,367
Less fearful	0.19%	240
Not applicable	25.25%	31,489

Question 14: The maximum sentence for theft is currently seven years in prison, but two years if the goods are valued at less than £500. Do you feel theft of a companion animal should be treated differently to other cases of theft?



Answer choices	Response Percentage (%)	Response numbers
Yes, where pets provide their owners with	86.54%	107,940
companionship sentencing guidelines		
should reflect this		
No, theft of any pet is still theft and should	14.09%	17,570
be treated the same as other cases of		
property theft		



